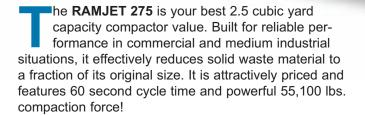
MARATHON EQUIPMENT COMPANY

RAMJET RJ-275 2.5 Cubic Yard Capacity Stationary Compactor



Added Value Features

- Side-mounted Power Unit for convenience and ease of maintenance. It eliminates the need to go inside of the compactor.
- Heavier steel in key structural areas for heavy duty construction: charge box floor and ram face 1/2" steel; ram top 3/8" steel; sides 1/4" steel plate.
- TEFC (Totally Enclosed Fan Cooled) motor
- Quick release motor mount on the side mounted power unit for easy servicing and maintenance.
- TRICON Fullness Assurance System. This time shifting device eliminates all but one limit switch. It also produces better compaction ratios by making the ram dwell against the trash reducing the "memory" and springback. TRICON offers better cold weather performance and extends the life of the machine.

Ram Guide System

The packing ram is supported and guided by specially formulated cast iron shoes which ride on replaceable wear strips. This exclu-



sive design protects the charge box floor from the full force of the packing ram, extending its life and dramatically reducing compaction-robbing friction.

Specifications:

	Charge Box Capacity		
	[Mfrs. Rating]	2.5 cy	1.91m ³
	[WASTEC Rating]	2.05 cy	1.57m ³
	Clear Top Opening	60" x 54"1524mr	m x1372mm
I			

Performance Characteristics:

Cycle Time	60 sec	60 sec.
Total Normal Force (Min.)	46,700 lb	208 kN
Total Pack-out Force (Min.)	55,100 lb	245 kN
Normal Ram Face Force (Min.)	26.8 psi	185 kPa
Pack-out Ram Face Force (Min.)	31.7 psi	219 kPa
Ram Penetration	13"	330 mm

Electrical Equipment:

Electrical Motor

3/60-208/230/460	10 hp	7.5 kW		
Electrical Control Voltage	120 VAC	120 VAC		
UL Labeled Panel Box: Type	NEMA 4, All Circuits F	used		
Standard 2 Button Controls: Keylock Start/ Mushroom Stop				
Connected to 13' Sealtite				

Hydraulic Equipment:

Hydraulic Pump

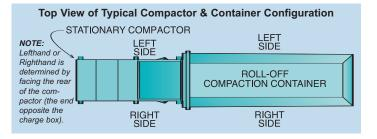
· ·		
Capacity	13 gpm	49.2 L/min.
Normal Pressure	1650 psi	114 bar
Maximum Pressure	1950 psi	134 bar
Hydraulic Cylinder Bore	6"	152mm
Hydraulic Cylinder Rod	4"	102mm
Hydraulic Cylinder Stroke	68"	1727mm
Weight	5875 lbs	2665 kg

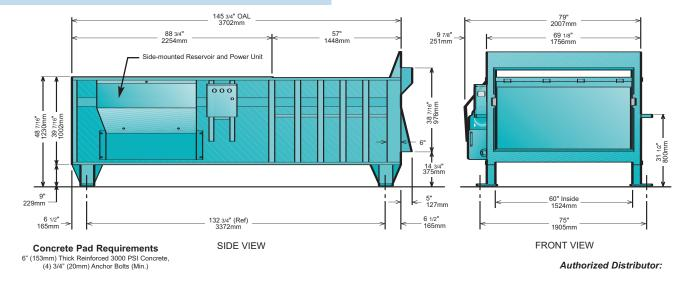
RJ-275 2.5 Cubic Yard Stationary Compactor



- The RJ-275 features Marathon's high performance Side-Mounted Power Unit for ease-of-maintenance which eliminates the need to go inside the compactor for servicing. The Limit Switch and all other parts of the power unit are also attached to the outside of the compactor body. The **Reset Button** for the Motor Starter is located on the outside which eliminates entry into the control box.
- The RJ-275 features an advanced, simplified control system with 2 button operation. It is key-operated and fully automatic. The heavy duty push button controls are contained in a weatherproof NEMA 4 enclosure. Connected to the power pack with 13' of sealtite, the controls can be located for operator convenience.







Visit our web site: www.MarathonEquipment.com



MARATHON EQUIPMENT COMPANY

P.O. Box 1798 • Vernon, AL 35592-1798 USA • (205) 695-9105 fax (205) 695-7250 1-800-633-8974 130 Hwy. 339 • Yerington, NV 89447 USA • (775) 463-4030 fax (775) 463-4531 1-800-624-5724 1102 Industrial Park Rd. • Clearfield, PA 16830 USA • (814) 765-0200 fax (814) 765-2072 1-800-922-7062

Pictures in this literature are illustrative only. Specifications are subject to change without notice in order to accommodate improvements to the equipment. Certified in compliance with ANSI Regulation Z245.2, all OSHA standards, and certified under WASTEC's Stationary Compactor Certification Program. Products must be used with safe practice and in accordance with said regulations and standards.

